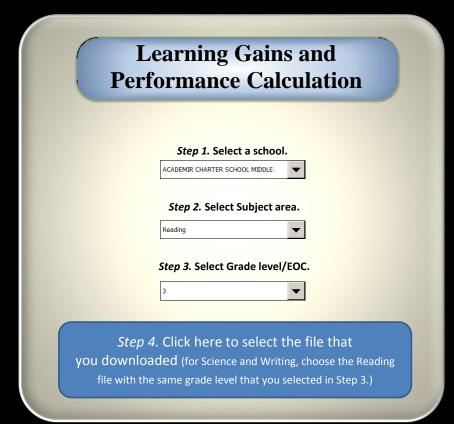


## New Templates





http://oada.dadeschools.net/SchoolPerformanceGrades/SchoolPerformanceGrades.asp

## Preparation

Download the two Templates from OADA website

- "Learning Gains and Performance" template
- "2013 Estimating School Grade" template

Open Accountability Report (from Principal Portal)

- Export Excel files "Reading Gains" by grade level
- Export Excel files "Math Gains" by grade level

Open the Learning Gains and Performance Template • Follow the instructions on the template to create reading, math, writing, and science worksheets

If the 2013 scale score data are not in the accountability report, get FCAT 2.0 student results from Pearson Website

- If the 2013 FCAT scale score are not yet in the accountability report, get the 2013 FCAT 2.0 Writing, Reading, Math, and Science student results from the Pearson Website
- Next, assign someone the task to input scores into worksheets
- After inputting ALL the scores, save, and print the summary scores

Open the 2013 Estimating SG Template

 Enter summary scores into the 2013 "Estimating School Grade" template

# Reading, G3 Reading, G4 Reading, G5 Math, G3 Math, G4 Math, G5

#### **Accountability**

- Algebra Lowest 25 35 45
- Civics US History Interim
- Dual Enrolled Active Students
- EOC Testing Roster
- Final Teacher Evaluation Report
- Final Teacher VAMS Detail Report
- Graduation Review
- Math Bubble By Grade Level
  - Math FCAT Level 1 or 2 Missing Intensive Course Math Gains By Grade Level
  - Math Interim
- Math Lowest 25 35 45
- Math Regression By Grade Level
- Principal Teacher Roster Acceptance Report
- Reading Bubble By Grade Level
  - Reading FCAT Level 1 or 2 Missing Intensive Course Reading Gains By Grade Level

#### Instructions

- 1. Go to Accountability Reports on Portal
- Open "Math Gains" as indicated below
- select one grade level at a time and then click on View Report
- 4. Select "Excel" format and then click Export
- 5. Save each file and name it appropriately
- 6. Repeat steps 1 to 5 for "Reading Gains"

# Sample of Gains file Export Excel Format from the Accountability Report

Gain	Bubble	Regress	Sur2 Schl			Most Recent FCAT Grade		Most Recent FCAT Level		l FO	Mosi Recei CAT Si Score
	Р				29	•	06	•	1	•	205
	N				7		06		1		183
N	N	R			24		06		1		203
N	Р	R			32		06		1		206
Υ	N	N			85	•	06		3		230
N	N	R			24		06		1	•	203

#### Export Excel "Gains" files from Acct. Report

Reading, G3

Reading, G4


Reading, G5

Math, G3

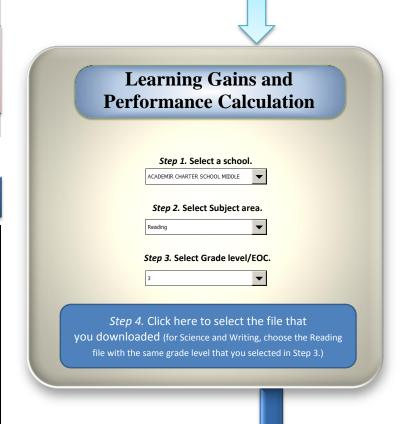
Math, G4

Math, G5

#### Learning Gains and Performance Worksheets



After exporting the reading and math files for each grade level then open this template. Follow steps 1 to 4 on the instruction page



## Learning Gains and Performance Template

Name	2013 FCAT Le	2013 FCAT Scale Score	2012 Rank	2012 FCAT Gra	2012 FCAT Lew	2012 FCAT Scale Scc	SS Change	2013 Tested	2013 Performance Point	2013 Learning Gain	2013 Learning Gain Poir	Ranking 1- 25, Retainee L1-2
1	NA	If data	0	04	1	174	NA	NA	NA	NA	NA	Υ
2	NA	is not	86	04	5	241	NA	NA	NA	NA	NA	NA
3	NA	availab	41	04	3	215	NA	NA	NA	NA	NA	NA
4	NA	le on	13	04	2	204	NA	NA	NA	NA	NA	Υ
5	NA	line,	31	04	3	210	NA	NA	NA	NA	NA	NA
6	NA	then	64	04	4	225	NA	NA	NA	NA	NA	NA
7	NA	enter	9	04	2	202	NA	NA	NA	NA	NA	Υ
8	NA	2013	75	04	4	230	NA	NA	NA	NA	NA	NA
9	NA	FCAT	77	04	4	232	NA	NA	NA	NA	NA	NA
10	NA	2.0	84	04	4	236	NA	NA	NA	NA	NA	NA
11	NA	Data	65	04	4	226	NA	NA	NA	NA	NA	NA
12	NA	here	4	04	2	194	NA	NA	NA	NA	NA	Υ

# Features of Learning Gains and Performance Calculation Template

The template will delete students who are not in your school for both FTEs

The template will calculate the number tested and the scale scores change

The template will calculate the 2013 performance and learning gains points both overall and low 25%

The template will calculate the summary scores to be entered into the 2013 Estimating School Grade template

# Sample of Learning Gains and Performance after enter student scores 2013 2013 2013 2013 2013 2013 Ranking

SS

Scale | Change | Tested

Overall

8.6

2013

Performance

Point

L1-2, and

Retained

4

Learning

Gain

1-25,

Retainee

L1-2

Learning

Gain Points

25 within

L1-2 and Retained

2.2

**FCAT** 

Score

2012

Rank

**FCAT** 

Grade

**FCAT** 

Level

Overall

12

2013 FCAT

Scale Score

9.0

**FCAT** 

12

Name

FCAT

Grade Level

1	05	2	200	0	04	1	174	26	Y	0	Y	1.1	Υ
2	05	4	230	86	04	5	241	-11	Υ	1	N	0.0	NA
3	05	5	246	41	04	3	215	31	Υ	1	Υ	1.2	NA
4	05	2	205	13	04	2	204	1	Υ	0	N	0.0	Υ
5	05	3	220	31	04	3	210	10	Υ	1	Υ	1.0	NA
6	05	1	235	64	NΔ	Δ	225	10	γ	1	γ	1 0	NΔ
Summary Scores													
No. Perforr			2013 erformand Point	e	Tes Lea	3 No st for irning ains		201 Learr Gai Poir	ning ns	2013 Teste Ranki 25 w	ed for ing 1-	201 Learn Gair Points Rankin	ing ns for ng 1-

### 2013 Estimating School Grade Template



Reading	Grade	Student Tested	Performance Point	Student Tested with 2 Year Data for All	Learning Gain Point Overall	Student Tested with 2 Year Data Low 25%	Learning Gain Point Low 25%
Reading-FCAT 2.0	3						
Reading-FAA	3					NA	NA
Reading-FCAT 2.0	4						
Reading-FAA	4					NA	NA
Reading-FCAT 2.0	5						
Reading-FAA	5					NA	NA
Total Points		0	0	0	0	0	0
Points for School Grad	e						

- Open the 2013 Estimating School Grade template
- Select your school level
- Enter summary scores into the 2013 "Estimating School Grade" template



Questions regarding these two templates, please contact Dr. Yuwadee Wongbundhit at 305-995-1988 or Mr. Nelson Suarez at 305-995-2828